Shri M. R. Desai Arts & EELK Commerce College Chikhli, Dist-Navsari



Student Satisfaction Survey (SSS)
2022-2023

We have conducted a student satisfaction survey- 2022-23. In this survey, we got responses from 165 students. An evaluation of this survey is given below.

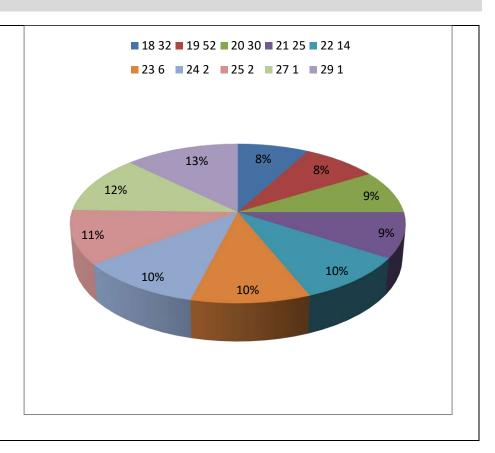
A Please confirm this is the first and only time you answer this survey.

Details	Numbers	■ No 8 ■ Yes 157
No	8	5%
YES	157	95%
Total	165	

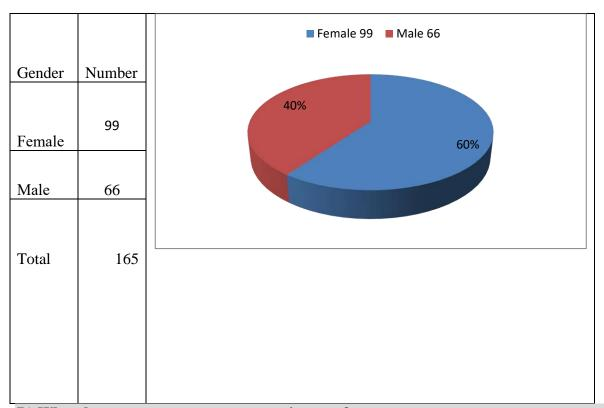
Above information, we conclude that we have 157 students responded yes and 08 students responded no.

B) Age

	1 .
	Numbers
Age	
18	32
10	32
19	52
20	30
20	30
21	25
22	14
22	14
23	6
24	2
24	2
25	2
27	1
21	1
29	1
	165
Total	103
Total	



C. Gender



D) What degree program are you pursuing now?

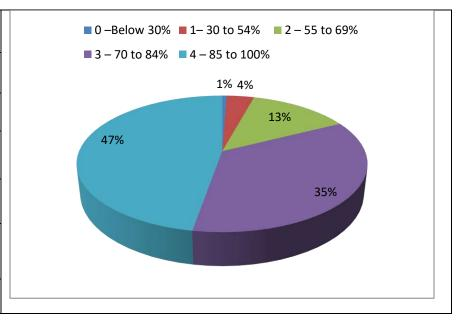
Degree	Numbers	■ PG 27 ■ UG 138	
PG	27	F027 = 00 136	
		16%	
UG	138		
		84%	
Total	165		

E) What subject area are you currently pursuing?

Stream	Numbers	■ BA 132 ■ BCOM 7 ■ MCOM 26
Arts	132	
Commerce	7	16%
MCom	26	80%
Total	165	

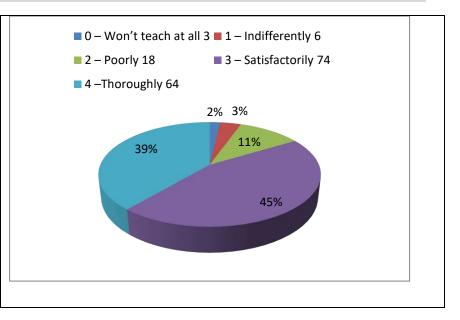
1. How much of the syllabus was covered in the class?

Scale	Numbers
	1
0 – Below 29%	
1 – 30 – 49%	6
1-30-47/0	
2-50-69%	22
3 – 70 – 89%	58
4 – Above 90%	78
Total	165



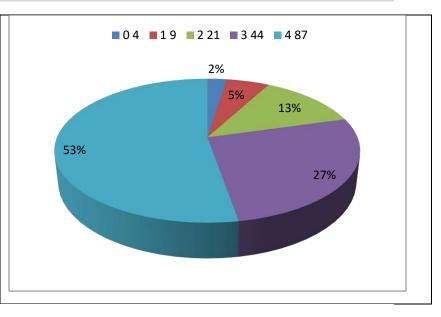
2. How well did the teachers prepare for the classes?

Scale	Numbers
0 – Won't teach	3
at all	
	6
1 – Indifferently	, and the second
	18
2 – Poorly	
3 –	74
Satisfactorily	
	64
4 - Thoroughly	
	165
Total	



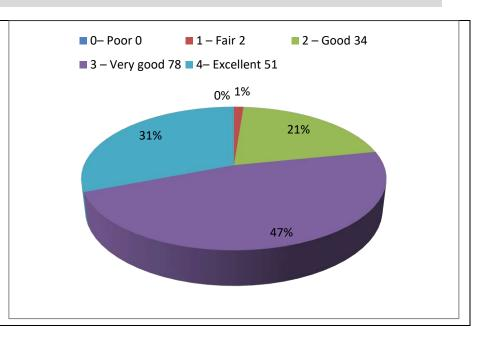
3. How well were the teachers able to communicate?

	Num
Scale	bers
0– Very poor	4
communication	
	9
1– Generally ineffective	
	21
2 – Just satisfactorily	
	44
3 – Sometimes effective	
	87
4 – Always effective	
	165
Total	



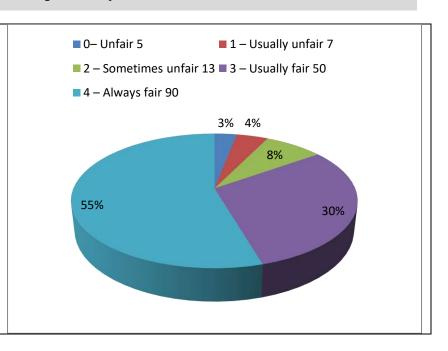
4. The teacher's approach to teaching can best be described as

Scale	Numbers
0– Poor	0
1 – Fair	2
2 – Good	34
3 – Very good	78
4– Excellent	51
Total	165



5. Fairness of the internal evaluation process by the teachers.

Scale	Numbers
	5
0– Unfair	
	7
1 – Usually unfair	
2 – Sometimes	13
unfair	
	50
3 – Usually fair	
	90
4 – Always fair	
	165
Total	103



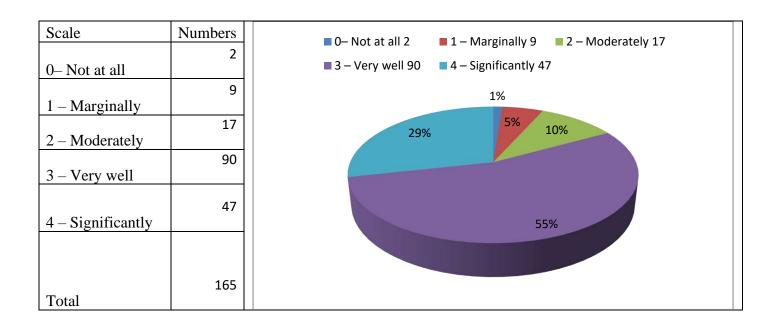
6. Was your performance in assignments discussed with you?

Scale	Numbers	■ 0– Never 2
0– Never	2	■ 1 – Rarely 9
	9	■ 2 – Occasionally/Sometimes 15
1 – Rarely		■ 3 – Usually 57
	15	■ 4 – Every time 82
2 – Occasionally/Sometimes		1% 5%
3 – Usually	57	50%
4 – Every time	82	35%
Total	165	

7. The institute takes active interest in promoting internship, student exchange, field visitopportunities for students.

Scale 0– Never	Number s	■ 0 - Never 3 ■ 1 - Rarely 5 ■ 2 - Sometimes 23 ■ 3 - Often 37 ■ 4 - Regularly 97
1 – Rarely	5	2% 3%
2 – Sometimes	23	14%
3 – Often	37	59%
4 – Regularly	97	
Total	165	

8. The teaching and mentoring process in your institution facilitates you in cognitive, social andemotional growth.



9. The institution provides multiple opportunities to learn and grow.

Scale	Numbers	■ 0- Strongly disagree 3 ■ 1 - Disagree 6	
0– Strongly disagree	3	■ 2 – Neutral 26 ■ 3 – Agree 70 ■ 4 – Strongly agree 60	
1 – Disagree	6	2% 4%	
2 – Neutral	26	36%	
3 – Agree	70		
		42%	
4 – Strongly agree	60		
Total	165		

10. Teachers inform you about your expected competencies, course outcomes and programme outcomes.

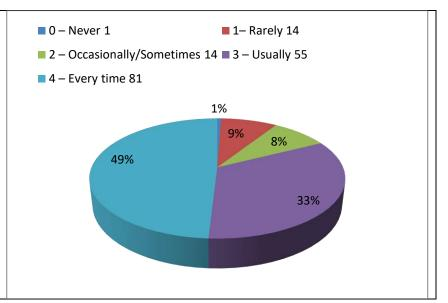
Scale	Numbers 1	■ 0- Never 1
0– Never	_	■ 1 – Rarely 9
	9	■ 2- Occasionally/Sometimes 20
1 – Rarely		■ 3 — Usually 60
2– Occasionally/Sometimes	20	■ 4 – Every time 75
3 – Usually	60	1% 6%
4 – Every time	75	45%
Total	165	

11. Your mentor does a necessary follow-up with an assigned task to you.

Scale	Numbers	■ 0 – I don't have a mentor 3
	3	■ 1 – Rarely 7
0 – I don't have a mentor		■ 2 – Occasionally/Sometimes 22
1 – Rarely	7	■ 3 – Usually 63
_	22	■ 4 – Every time 70
2 – Occasionally/Sometimes		2% 4% 13%
3 – Usually	63	43%
4 – Every time	70	38%
Total	165	

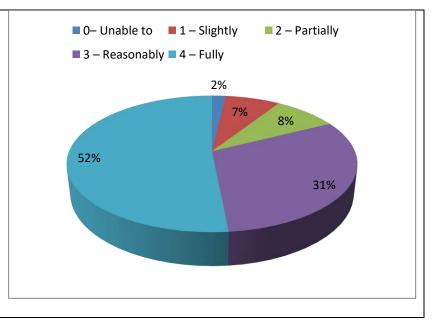
12. The teachers illustrate the concepts through examples and applications.

Scale	Numbers
0 – Never	1
1– Rarely	14
2 – Occasionally/Sometimes	14
3 – Usually	55
4 – Every time	81
Total	165



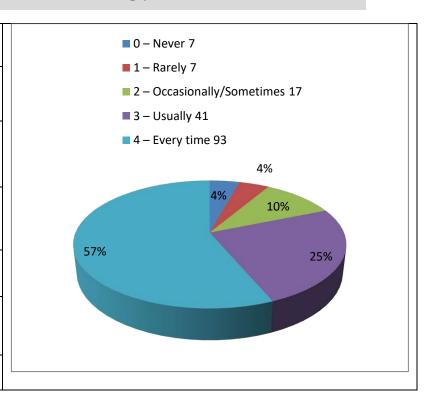
13. The teachers identify your strengths and encourage you with providing right level of challenges.

Scale	Numbers
0– Unable to	3
1 – Slightly	12
2 – Partially	14
3 – Reasonably	51
4 – Fully	85
Total	165



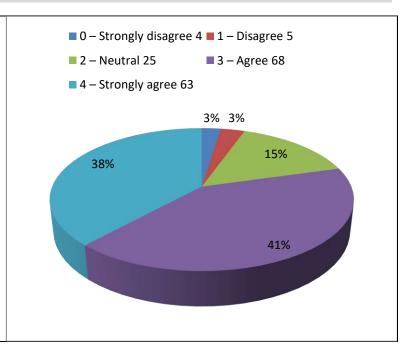
14. Teachers are able to identify your weaknesses and help you to overcome them.

Scale	Numbers
0 – Never	7
0 - NOVEL	
1 – Rarely	7
1 Rulely	
2 – Occasionally/Sometimes	17
3 – Usually	41
4 – Every time	93
Total	165



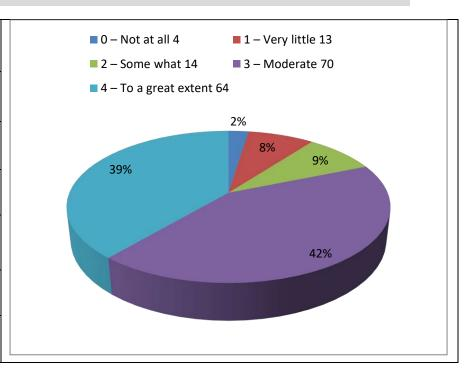
15. The institution makes effort to engage students in the monitoring, review and continuous quality improvement of the teaching learning process.

	Number
Scale	S
0 – Strongly disagree	4
1 – Disagree	5
2 – Neutral	25
3 – Agree	68
4 – Strongly agree	63
Total	165



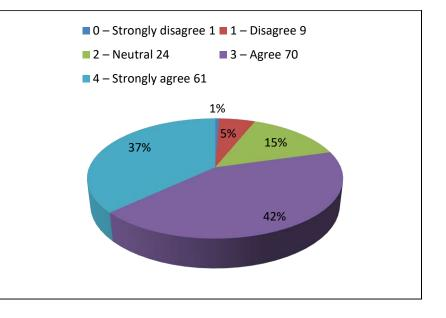
16. The institute/ teachers use student centric methods, such as experiential learning, participative learning and problem-solving methodologies for enhancing learning experiences.

Scale	Numbers
0 – Not at all	4
1 – Very little	13
2 – Some what	14
3 – Moderate	70
4 – To a great extent	64
Total	165



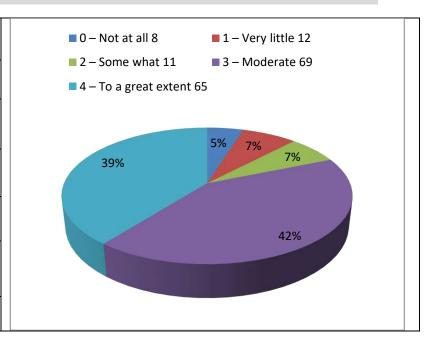
17. Teachers encourage you to participate in extracurricular activities.

	Number
Scale	S
0 – Strongly	1
disagree	
	9
1 – Disagree	
	24
2 – Neutral	
	70
3 – Agree	
	61
4 – Strongly agree	
Total	165
10181	



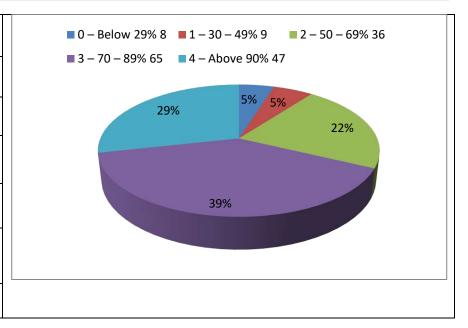
18. Efforts are made by the institute/ teachers to inculcate soft skills, life skills and employability skills to make you ready for the world of work.

Scale	Numbers
0 – Not at all	8
1 – Very little	12
2 – Some what	11
3 – Moderate	69
4 – To a great extent	65
Total	165



19. What percentage of teachers use ICT tools such as LCD projector, Multimedia, etc. while teaching

	Number
Scale	S
	8
0 – Below 29%	
1 20 100/	9
1 - 30 - 49%	
	36
2-50-69%	
	65
3 - 70 - 89%	
4 Above	
4 – Above 90%	47
Total	165
10111	



20. The overall quality of teaching-learning process in your institute is very good.

Scale	Numbers	0% 10%
0 – Strongly disagree	2	40%
1 – Disagree	8	
2 – Neutral	22	
3 – Agree	72	30%
4 –Strongly agree	61	■0 ■1 ■2 ■3 ■4
Total	165	

21. Give three observation / suggestions to improve the overall teaching – learning experience in your institution

- Communication and Information system, I think sometimes it's not balanced.
- education is the passport to the future for tomorrow belongs to those who prepare for it to day
- Everyone should go to this college, it is a good college